Performance and Emission Characteristics of Cotton Seed Oil Biodiesel blend fuel with Nano additives in CI Engine

Debas Dessie Tariku^{1*}, Ramesh Babu Nallamothu²

¹Department of Mechanical Engineering, Ambo University, Ambo, Ethiopia, ²Department of Automotive Engineering, Adama Science and Technology University, Adama, Ethiopia Corresponding author: debas1892@gmail.com

ABSTRACT

Among petroleum products, diesel is a major fuel source, but environmental degradation and depletion of petroleum reserves are serious concerns worldwide. As a result, the search for an alternative to diesel is critical. Biodiesel-diesel blends are currently earning new interest in this regard. The performance of a CI engine with diesel, B20, B20+50ppm Al₂O₃, B20+50ppm CeO₂, and B20+50ppm Al₂O₃+50ppm CeO₂ fuels was investigated experimentally. For all test fuels, engine tests were; conducted to obtain comparative performance measures such as brake power (Pb), brake torque (Tb), and BSFC, and emissions such as CO, CO₂, HC, and oxygen concentration. From the experiment, the brake power of CI engine with B20+50ppmAl₂O₃, B20+50ppm CeO₂ significantly improved by 6.3%, 4.3%, 17.9% respectively. The engine brake torque was higher than diesel with fuels B20+50ppmAl₂O₃+50ppm CeO₂. Furthermore, the engine BSFC of B20 is higher than all the test fuels; however, the addition of nano-particles improved the BSFC of the engine. Moreover for B20, B20+50ppm Al₂O₃, B20+50ppm CeO₂, and B20+50ppm Al₂O₃+50ppm CeO₂ fuels CO emissions reduced by 6.7%, 11.2%, 9.7% and 23.2% and emissions of CO₂ reduced by 4.6%, 8.1%, 8.8% and 14.8% as compared with diesel fuel. Additionally, HC emissions from all cotton seed biodiesel blended fuels are lesser than diesel fuel. The experimental results showed that B20+50ppm Al₂O₃+50ppm CeO₂ test fuel has performance and emission improvements compared to all other test fuels.

Keywords: Biodiesel, Emission, Engine performance, Nanoparticle, Transesterification

INTRODUCTION

In recent years, most vehicles have been powered by petroleum fuel. The total amount of petroleum fuel is declining day by day around the world. Increasing petroleum fuel consumption has led researchers to look for alternative fuels (Dinesha et al., 2021). Biodiesel, which can be produced from any vegetable oil, can be used directly or mixed with diesel in a CI engine. Pure biodiesel can be used without additives or after mixing with diesel in various ratios (Sathiyamoorthi et al., 2016). The most common product of vegetable oils for fuel is methyl esters. Transesterification produces methyl esters by reacting methanol with oil using a catalyst. Triglycerides are a by-product of transesterification. KOH and NaOH are the most commonly used catalysts in the transesterification process (Babu P. S and Pandurangadu V, 2018). Biodiesel can be blended and used in many different concentrations, from which (20% biodiesel) B20 has a good balance of emissions and performance. Generally, B20 and lower-level blends can be used in current engines without modifications (Venkatesan et al., 2017). Adding metal and metal oxide nanoparticles to the fuel can improve combustion performance. Nanoparticles are added by weight percent or ppm. Metals such as Fe, Al, Mg, Mn, Ag, Au, Cu, B, Si, and metal oxides Al₂O₃, Co₃O₄, CeO₂, TiO₂, ZnO, and used as a fuel additive to improve physicochemical properties (Venkatesan et al., 2017).

Numerous researchers have studied how different additives in diesel or biodiesel-diesel mixes affect CI engine performance parameters. The most researched additives in recent years include alcohol, metals, metal oxide, ethanol, and diethyl ether (Prabu A and Anand R.B, 2016). Researchers utilized nanoparticles in diesel blend fuel in diesel engines. The nanoparticle concentration was varied at ratios ranging from 10–100 ppm to examine diesel engines operating at varying conditions of load as well as speed. The ideal nanoparticle proportion for optimal engine efficiency is determined to be about 50 ppm (Michael et al., 2021).

The addition of nanoparticles plays a major role in improving fuel properties, enhancing the performance of CI engines, and reducing exhaust emissions. Performance enhancement cannot be achieved with every amount of nanoparticle addition. Therefore, selecting an optimal range of nanoparticle addition is critical to getting good results on enhanced performance and reduced emission in a CI engine. Some nanoparticles give good results with every base fuel with which it is added, but in some cases, it fails to improve either performance or emissions. Therefore, selecting the nanoparticles based on the properties of the fuel to be improved will help to attain better results. Much research should be done in this area to select the suitable nano-metal additive based on the fuel. Most researchers have investigated the effect of single nano additives in CI engines. This experimental

investigation was performed to investigate the effect of mixed (aluminum oxide and cerium oxide) nanoparticles in diesel-CSOME biodiesel blend fuel to observe diesel engines' performance and emission characteristics. Moreover, experimental tests were conducted on the performance and emissions characteristics of a Direct Injection diesel engine fuelled with diesel-biodiesel blends with and without nano-additives.

MATERIALS AND METHODS

The performance and emission parameters of the single-cylinder compression ignition engine were experimentally analyzed. Transesterification method can be used to modify biodiesel produced from cottonseed oil. CeO_2 and Al_2O_3 nanoparticles are added to the diesel-biodiesel blend with cottonseed oil which contains methyl ester. The process for producing biodiesel consists of five key steps: Preheating the oil, Alcohol catalyst mixing, Chemical reaction, separation, and Purification of the reaction products.


For the production of biodiesel, cottonseed oil was first prepared. Cottonseed oil should be measured, added to a beaker, and heated for 60 minutes at 60°C (Figure 1a). The catalyst (NaOH), which is used to produce biodiesel, must be mixed with the alcohol (methanol) before being added to the oil (Figure 1b). As shown in Figure 2(a), when a sodium methoxide solution is poured into heated cottonseed oil, transesterification takes place. Due to the need for high temperatures while mixing alcohol and oil, the chemical reaction was carried out at a high temperature of 60°C.

In contrast, the mixture was continuously stirred using a magnetic stirrer hot plate for 60 minutes. Decanter was used to separate the product (Figure 2b). Due to the difference in densities, the ester separates from the glycerol as soon as the stirring operation is stopped, resulting in two separate phases. Glycerol separation may leave traces of methanol, NaOH, and glycerol in the FAME mixture as impurities. The FAME should therefore be washed in warm water, neutralized, and dried after separation (Figure 3).

The preparation of a diesel-biodiesel mixture and nanoparticles made using an ultrasonic device. The fuels prepared for this experiment were diesel (B0), B20, B20 + 50ppm Al₂O₃, B20 + 50ppm CeO₂, and B20 + 50ppm Al₂O₃ + 50ppm CeO₂. Engine performance characteristics were measured experimentally using the experimental setup shown in Figure 4. Several important fuel properties were evaluated using the appropriate ASTM test methods. The test was conducted on TBMC3-02 computer-controlled diesel engine. Experiments were conducted with varying engine speeds. The engine used in this experiment was an air-cooled single-cylinder four-stroke diesel engine. The engine was computer controlled and started by software, an electric motor mounted in the TBM3-02 unit. The complete test stand consists of four main elements; an Asynchronous motor, an airEthiop.J. Appl. Sci. Technol. (Special Issue No. 2): 1-8(2023)

cooled diesel engine (TBMC3-02), a SCADA software control system, and an exhaust gas analyzer

(TBMC_AGE).



ь

Figure 1. (a) Preheating of cotton seed oil; (b) Preparation of Sodium-Methoxide



Figure 2. (a)Chemical reaction; (b) Separation of glycerol from COME




Figure 3. (a) Washing of COME; (b) Drying of cotton seed oil biodiesel Table 1. Specification of nanoparticles

Item	Specification			
Manufacturer	NRL, USA	NRL, USA		
Chemical Name	Alumina (Al_2O_3)	Cerium Oxide (CeO ₂)		
Purity	99.9%	Purity 99.9%		
Average particle size	30-50 nm	20-30nm		
Specific surface area (SSA)	130-140 m ² /g	$40-45 \text{ m}^2/\text{g}$		
Color	White	light yellow		
Density	3.97 g/cm^3	6.5 g/cm^3		

Diesel engine
 Asynchronous motor

3. Fuel tank

5. Computer 6. Exhaust gas analyzer

4. SCADA control system

Experimental setup

The test was conducted on TBMC3-02 computercontrolled diesel engine. The engine used in this



Figure 4.TBM3-02 test bench experimental setup

experiment was an air-cooled single-cylinder fourstroke diesel engine.

Table 2. Specification of the engine

Item	Specification			
Engine Manufacture	Edison			
Type of engine	Compression ignition			
Fuel	Diesel			
Number of cylinders	1			
Number of strokes	4			
Type of air intake	naturally-aspirated			
Type of cooling	Air			
Start	Computer-controlled /			
Stalt	manual			
Compression ratio	21:1			
	4.2HP/3.13kw @ 3600			
Maximum power	rpm			
Cylinder bore	69mm			
Stroke	60mm			

RESULTS AND DISCUSSION

Several tests were conducted to see how Al₂O₃ and CeO₂ nanoparticles affected the CI engine Performance and emissions. Diesel, B20, B20+50ppmAl₂O₃, B20+50ppm CeO₂, and B20+50ppmAl₂O₃+50ppm CeO₂ test fuels were evaluated for emissions and performance. Engine performance characteristics such as BP, BT, and BSFC were assessed, as well as CO, CO₂, O₂, and HC emissions.

Fuel characterization

Fuel properties were analyzed to know the fuel quality and suitability of the fuel used in the engine.

Table 3. Pro	perties of	prepared	d fuels
--------------	------------	----------	---------

The fuel properties were tested per the ASTM standards procedure (Table 3).

Performance characteristics

A TBMC3-02 computer-controlled test bench for single-cylinder, four-stroke diesel engines was used to evaluate the performance of test fuels. Engine performance was tested using diesel, B20, B20+50ppm Al2O3, B20+50ppm CeO2, and B20+50ppm Al2O3+50ppm CeO2. The tests made use of various engine speeds. At a range of engine speeds, brake power (Pb), brake torque (Tb), and brake-specific fuel consumption (BSFC) were measured.

Property	Test	ASTM	Results				
	method De	D6751 limits	B100	B20	B20+	B20+	B20+50pp
					50 ppm	50 ppm	mAl_2O_3+5
					Al_2O_3	CeO ₂	0ppm
							CeO ₂
Density@20°C (g/ml)	D4052	0.820 -0.890	0.8523	0.8435	0.8442	0.8445	0.8447
Kinematic viscosity	D562	1.9 - 6 mm ² /s	4.564	4.428	4.216	3.890	4.009
@40°C (cst)							
Flash Point (PMCC, °C)	D93	Min.60	181	89	87	86	85
Cloud point (°C)	D2500	Max.+5	+3	+1	-1	+2	+1
Total	D974	-	0.0985	0.1007	0.0940	0.0910	0.1005
acidity(mgKOH/g)							
0.0918							

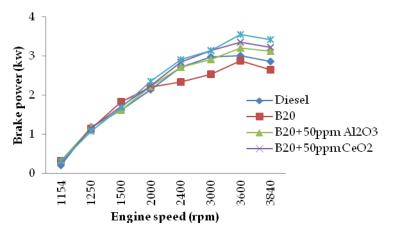


Figure 5. Brake power at different engine speeds

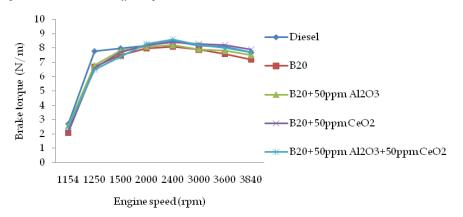


Figure 6. Variation of brake torque with Engine speed

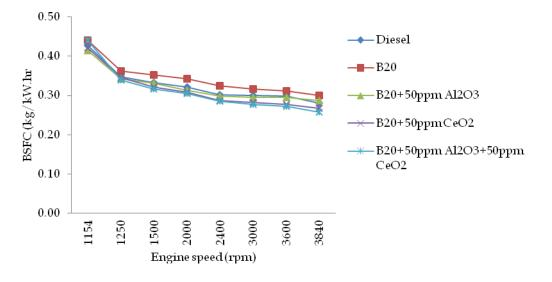


Figure 7. Variation of brake-specific fuel consumption concerning engine speed.

Figure 5 shows how to brake power changes for petrodiesel and different biodiesel at various engine speeds. From Figure 10 for all test fuel samples, braking power increases as engine speed rises until it reaches the maximum limiting engine speed of 3600rpm, at which point brake power begins to decline. At a 3600 rpm engine speed, the brake power values for diesel (B0), B20 B20+50ppm Al₂O₃, B20+50ppm CeO₂, and B20+50ppm Al₂O₃+50ppm CeO2 were 3.01.kW, 2.89kW, 3.21kW, 3.35kW, and 3.56kWrespectively.The improvement in brake power of the test fuels with nanoparticles added fuels at 3600 rpm was 6.6%, 11.3%, and 18.3% for B20+50ppm Al₂O₃, B20+50ppm CeO₂, and B20+50ppm Al₂O₃+50ppm CeO₂, respectively. This is owing to nanoparticles' increased combustion energy by donating oxygen from its structure to the air-fuel mixture (Siddavatam N and Mohmad M.W, 2021). In comparison to other test the fuels, B20+50ppmAl₂O₃+50ppm CeO₂ test fuel has improved brake power due to the combined impact of CeO₂ and Al₂O₃ nanoparticles on the combustion property.

With all test fuels, torque rises with engine speed until it reaches its maximum (2400 rpm), then declines as engine speed rises (Figure 6). According to test results, it is adding nanoparticles to a dieselbiodiesel blended fuel improved engine torque output. This is because metallic nanoparticles promote total combustion, increased combustion energy, and, consequently, more torque (Michael et al., 2021). The maximum recorded brake engine torque was 8.6 Nm at 2400 rpm, achieved by B20+50ppm Al_2O_3 +50ppm CeO_2 test fuel. The highest engine braking torque was measured at this engine speed for all test fuels, and it was 8.5, 8.1, 8.2, and 8.4 N.m for B0, B20, B20+50ppm Al_2O_3 , and B20 +50ppm CeO_2 , respectively.

At various engine speeds, the experiment was conducted for petro diesel and several COME blend (B20, B20+50ppmAl₂O₃, B20+50ppm CeO₂, and B20+50ppmAl₂O₃+50ppm CeO₂) samples (Figure 7). The experiment revealed that when the engine speed is raised, the brake-specific fuel consumption reduces for all test fuel samples. B20 had the highest brakespecific fuel consumption among all the test fuels because COME has a lower calorific value and a more significant density (Nouri et al., 2021). However, the addition of nanoparticles improved, owing to the nano particle's increased surface area to volume ratio, favoring improved combustion (Mohammed et al., 2021). B20 + 50ppm Al₂O₃ + 50ppm CeO₂ fuel had the lowest specific fuel consumption among the test fuels.

Emission characteristics

The emission characteristics of B0, B20, B20+50ppm Al_2O_3 , B20 +50ppm CeO_2 , and B20+50ppm Al_2O_3 +50ppm CeO_2 test fuels were determined under the engine steady state condition using an exhaust gas analyzer. Emissions such as CO, CO₂, HC, and O₂ are measured using an exhaust gas analyzer.

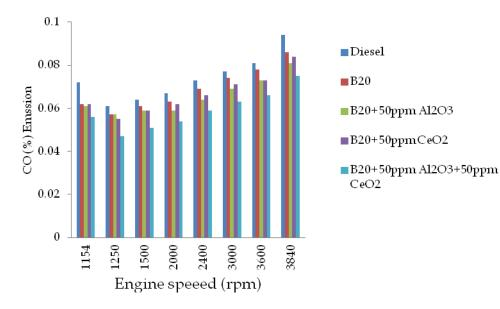


Figure 8. Carbon monoxide (CO) emissions at different engine speeds

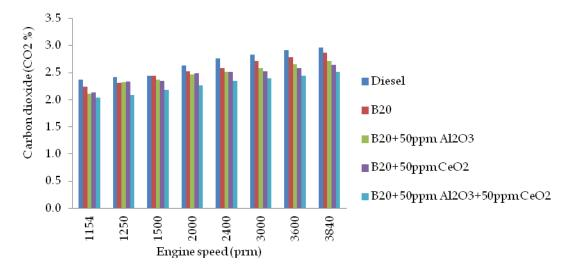


Figure 9. Variation of Carbon dioxide (CO2 %) emissions with engine speed

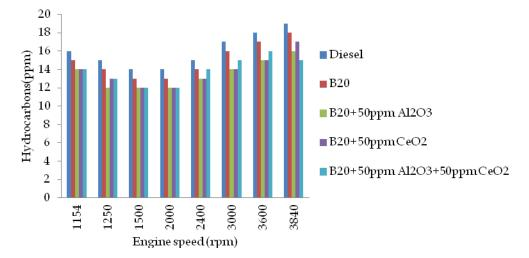


Figure 10. Variation of unburnt hydrocarbons emission concerning engine speed

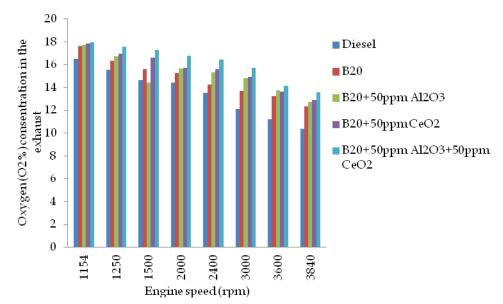


Figure 11. Variation of oxygen (O₂%) emission with engine speed

Carbon monoxide emissions for diesel and cotton seed biodiesel blended fuel with aluminum oxide and cerium oxide nanoparticles are shown in Figure 8. The graph shows that COME blended fuels release less CO than petrol and diesel. Carbon monoxide production is primarily caused by insufficient oxygen and incomplete combustion. Because biodiesel is an oxygenated fuel, it allows for improved fuel combustion, resulting in lower CO emissions (Hawi et al., 2019). Furthermore, when compared to petrodiesel and diesel-biodiesel blend fuels, adding nanoparticles to diesel-biodiesel blended fuel reduces CO emissions even further. This is because CO is converted to CO₂ by oxidation between the Nano additives (aluminum oxide and cerium oxide) (Sved et al., 2017). The B20+50ppmAl₂O₃+50ppm CeO₂ test fuel produces the least CO emissions. B20, B20+50ppm Al₂O₃, B20+50ppm CeO₂, and B20+50ppm Al₂O₃+50ppm CeO₂ test fuels have average CO emission reductions of 6.7%, 11.2%, 9.7%, and 23.2% respectively.

The CO₂ emissions of a CI engine are shown in Figure 9 at various engine speeds. It has been shown that as engine speeds increased, CO₂ emissions increased significantly. Furthermore, because biodiesel has a lower carbon-to-hydrogen ratio than petrodiesel, the CO2 emissions of biodiesel blended fuels are lower (Tesfa et al., 2014). The CO2 emissions measured at 1154 rpm for pure petro diesel, B20, B20+50ppmAl₂O₃, B20+50ppm CeO₂, and B20+50ppmAl₂O₃+50ppm CeO₂ were 2.51%, 2.64%, 2.72%, and 2.87% respectively. According to the testing results, B20, B20 + 50ppm Al₂O₃, B20 + 50ppm CeO₂, and B20 + 50ppm Al₂O₃ + 50ppm CeO₂ reduced CO₂ emissions by 4.6%, 8.1%, 8.8%, and 14.8%, respectively, as compared to petro diesel fuel.

The change of HC emission with engine speed for all tested fuels is shown in Figure 10. According to the testing results, the HC emissions from all cotton seed biodiesel blended fuels are lower than those from diesel fuel. Compared to petro diesel and B20 fuels, adding Al_2O_3 and CeO_2 nanoparticles to the diesel-biodiesel blend (B20) reduces HC emissions. Al_2O_3 and CeO_2 nanoparticles increase complete combustion and can aid in the breakdown of unburned hydrocarbons, lowering HC emissions (Syed et al., 2017). As a result, there was a considerable reduction in HC emission values for nanoparticles dispersed test fuels. The lower value of HC emission was observed from all test fuels for B20+50ppm Al_2O_3 +50ppm CeO_2 test fuel.

Figure 11 shows the O_2 emissions of various fuels from a diesel engine. At 1554 rpm, the O2 concentrations for diesel fuel, B20, B20+50ppm Al₂O₃, B20+50ppm CeO₂, and B20 + 50ppm Al₂O₃+ 50ppm CeO₂ were 16.51%, 17.63%, 17.74%, 17.83%, and 17.97%, respectively. Because biodiesel and nanoparticle blended fuels contain more O₂ than petro diesel, the O₂ concentrations in B20, B20 + 50ppm Al₂O₃, B20 + 50ppm CeO₂, and B20 + 50ppm Al₂O₃+ 50ppm CeO₂ were greater. Under working engine operation conditions, the O2 emissions of the CI engine running on biodiesel blended fuel were much higher. This increase in emissions is most likely due to biodiesel's high oxygen content and low carbon-hydrogen ratio.

Nanoparticles (oxygenated additives) promote complete combustion (Syed et al., 2017). Furthermore, when Al₂O₃ and CeO₂ nanoparticles are added to fuel blends, the oxygen emission is increased when compared to petro-diesel fuel. This is because the combustion process produces more oxygen by donating oxygen atoms from the structure.

CONCLUSIONS

This experimental investigation evaluated CI engines' performance and emission on diesel and cotton seed oil biodiesel with aluminum oxide and cerium oxide nanoparticles. The biodiesel was

produced from cottonseed oil by transesterification process and blended with diesel fuel, and aluminum oxide and cerium oxide nanoparticles were dispersed. The performance and emission characteristics of the single cylinder four stroke CI engine were tested using diesel (B0), B20, B20+50ppm Al₂O₃, B20+50ppm CeO₂, and B20+50ppm Al₂O₃+50ppm CeO₂ as fuel. Based on the experimental testing, performance, and emission characteristics, results show that:

- The brake power of the engine, when fueled with diesel-biodiesel (B20) blend fuel, was lower (2.89kW) than that of petrodiesel (B0) 3.02kW fuel.
- Due to the higher combustion energy of the aluminum oxide and cerium oxide nanoparticles, nanoparticle blended (B20+50ppm Al₂O₃, B20+50ppm CeO₂, and B20+50ppm Al₂O₃+50ppm CeO₂) fuels have higher brake power than that of B0 and B20 fuels which were 3.21kW, 3.35kW and 3.56kW respectively.
- The engine brake torque for B0, B20, B20+50ppm Al₂O₃, B20+50ppm CeO₂ and B20+50ppm Al₂O₃+50ppm CeO₂ was 8.5Nm, 8.1Nm, 8.2Nm, 8.4Nm and 8.6Nm respectively. It was concluded from the experiment an improved engine brake torque was realized for nanoparticles added fuels compared with B0 and B20
- The BSFC of B20 was higher than all the test fuels due to the lower calorific value of cotton seed oil biodiesel, but B20+50ppmAl₂O₃+50ppmCeO₂ has the lowest BSFC.
- For B20, B20+50ppm Al₂O₃, B20+50ppm CeO₂, and B20+50ppm Al₂O₃+50ppm CeO₂, the emissions of carbon monoxide reduced by 6.7%, 11.2%, 9.7% and 23.2% and emissions of carbon dioxide reduces by 4.6%, 8.1%, 8.8%, and 14.8% as compared with petrodiesel (B0) fuel.
- Hydrocarbon emissions from all cotton seed biodiesel blended (B20, B20+50ppm Al₂O₃, B20 + 50ppm CeO₂,B20 + 50ppm Al₂O₃ + 50ppm CeO₂) fuels are lower than that of the diesel (B0) fuel. Moreover, all cotton seed blended fuels' oxygen concentrations were higher than diesel fuel.

ACKNOWLEDGMENTS

The authors thank Adama Science and Technology University for supporting the research work.

REFERENCES

- Babu, PS and Pandurangadu, V. 2018. Influence of additives and nano additives in biodiesel on engine performance, combustion, and emission characteristics. International Journal of Scientific Research and Review. 7(1): 235-243.
- Dinesha, P, Shiva, K, and Marc, A.2021. Effects of particle size of cerium oxide nanoparticles on the combustion behavior and exhaust emissions of a diesel engine powered by biodiesel/diesel blend. Biofuel Research Journal. 30: 1374-1383.
- Hawi, M, Elwardany, A, Ismail, M and Ahmed, M. 2019. Experimental investigation on the performance of a compression ignition engine

fueled with waste cooking oil biodiesel-diesel blend enhanced with iron-doped cerium oxide nanoparticles. Energies. 12(5): 798.

- Kumar, JK. 2018. Experimental investigations on performance characteristics of ci engines using cotton seed-based biodiesel with fuel additives. Journal of Mechanical Engineering Research and Developments. 41(4):105.
- Michael, GB, Millerjothi, NK, Muyiwa, SA., and Ftwi, YH. 2021. The role of nanoparticles on biofuel production and as an additive in ternary blend fuelled diesel engine: A review. Energy Reports. 7: 3614-3627.
- Mohammed, SG, Sayed, M, Manu, PV., and Simon, J. 2021. Experimental investigations on diesel engine using alumina nanoparticle fuel additive. Advances in Mechanical Engineering. 13(2): 1–16.
- Nouri, M, Isfahani, AHM and Shirneshan, A. 2021. Effects of Fe₂O₃ and Al₂O₃ nanoparticle-diesel fuel blends on the combustion, performance, and emission characteristics of a diesel engine. Clean Technologies and Environmental Policy. 23(8):2265-2284.
- Prabu, A and Anand, RB. 2016. Emission control strategy by adding alumina and cerium oxide nanoparticles in biodiesel. Journal of the Energy Institute. 89(3): 366-372.
- Sathiyamoorthi, R, Puviyarasan, M, Bhuvanesh, BK., and Joshua, DB. 2016. Effect of CeO 2 Nano Additive on Performance and Emission Characteristics of Diesel Engine Fuelled by Neem Oil-Biodiesel. Int. J. Chem. Sci. 14: 473-484.
- Siddavatam, N and Mohmad, MW. 2021. An investigation on the performance and emission studies on diesel engines by addition of nanoparticles and antioxidants as additives in biodiesel blends. International Review of Applied Sciences and Engineering. 12(2): 111–118.
- Syed, S, Prakash, SB, Robinson, P and Madhu, BP. 2017. Effects of CeO2 and Al2O3 Nanoparticles Added to Diesel in a Four Stroke Single Cylinder CI Engine, International Journal of Research and Scientific Innovation (IJRSI), ISSN 2321–2705, Volume IV, Issue VIIS,
- Tesfa, B, Gu, F, Mishra, R and Ball, A. 2014. Emission characteristics of a CI engine running with a range of biodiesel feedstocks. Energies. 7(1): 334-350.
- Venkatesan, H, Sivamani, S, Sampath, S, Gopi, V and Kumar, D. 2017. A comprehensive review of the effect of nano metallic additives on fuel properties, engine performance, and emission characteristics. International Journal of Renewable Energy Research. 7(2): 825-843.